

GOVERNMENT OF KARNATAKA

DEPARTMENT OF HEALTH & FAMILY WELFARE

COVID-19

MEDIA BULLETIN

DATE: 28-03-2023

The first case of Corona Virus infection, which has caused a pandemic resulting in catastrophic health implications and human miseries throughout the globe, was detected in state on 08.03.2020. It was a case of international traveler returning to Bengaluru Urban.

A robust surveillance system with elaborate contingency plan is in place for limiting the spread of the disease.

In the fight against COVID-19 pandemic an effective intervention in the form of COVID vaccination has been implemented in Karnataka since January 16th 2021 as per Government of India operational guidelines.

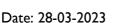
The state is addressing the ongoing challenge of COVID 19 through the 5 pillars of Management i.e., "Test- Track- Treat- Vaccinate and Adherence to COVID Appropriate Behaviour".

1	Today's Discharges	140						
2	Total Discharges	4035472						
3	Today's Tests Conducted	7504						
4	Total Tests Conducted 7							
5	New Cases Reported Today (27.03.2023, 00:00 to 23:59)	135						
6	Total Active Cases							
7	Today's Deaths Reported	1						
8	Total Covid Deaths	40280						
9	Total Positive Cases	4076600						
10	Positivity Rate for the day (27.03.2023, 00:00 to 23:59)	2.79%						
11	Weekly Total Positivity Rate [#]	3.38%						
12	Case Fatality Rate (CFR) for the day (27.03.2023, 00:00 to 23:59) 0.							
13	Weekly Case Fatality Rate [#]	0.47%						

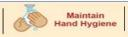
From 22-03-2023 to 28-03-2023

		CUMULATIVE						
SI. No	Intl Airport	No of Intl flights	No of passengers	Passenger tested	Result Recived	Positive Reports	Positive (Mar -2023)	Positive since 2020
1	Bengaluru	27	5073	105	134	0	18	3639
2	Managaluru	6	346	11	0	0	0	678

	Particulars	Cumulative
Α	Total Passengers screened at Air ports	2633049
В	Total Passengers tested at Airports	78933









COVID-19 Vaccination coverage report as on 28.03.2023 (3:30 PM) Source: CoWIN Portal district wise report									
	Day 801 (till 3:30 PM)	Cumulative (16.01.2021 to 28.03.2023							
Achievement of HCW 1st dose	O	766654							
Achievement of HCW 2nd dose	0	767122							
Achievement of HCW Precaution Dose	1	545219							
Achievement of FLW 1st dose	0	946409							
Achievement of FLW 2nd dose	0	949622							
Achievement of FLW Precaution Dose	0	610707							
Achievement of 12-14 years 1st dose	0	2325180							
Achievement of 12-14 years 2nd dose	1	2150711							
Achievement of 15-17 years 1st dose	0	2816404							
Achievement of 15-17 years 2nd dose	1	2719830							
Achievement of 18-44 years 1st dose	6	29396643							
Achievement of 18-44 years 2nd dose	3	29576253							
Achievement of 44-59yrs 1st dose	О	11601242							
Achievement of 44-59yrs 2nd dose	1	11776622							
Achievement of above 60 years 1st dose	0	7321563							
Achievement of above 60 years 2nd dose	0	7450852							
Achievement of 18+ years Precaution Dose	71	6714378							
Achievement of 60+ years Precaution Dose	1	3711298							
Achievement of > 45 years 1st dose	0	18922805							
Achievement of > 45 years 2nd dose	1	19227474							
Total 1st dose administered	6	55174095							
Total 2nd dose administered	6	55391012							
Total Precaution Doses administered	73	11581602							
Total Achievement	85	122146709							
Severe AEFIs	0	2							
Serious AEFIs	0	23							

LABORATORY DATA

Test done details -27-03-2023

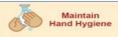
Date	Rapid Antigen Detection Test	RT PCR & Other methods	Total Test
Today	4377	3127	7504
Cumulative Total (For 2023 till today)	187485	334567	522052
Cumulative Total (For 2022)	3165442	9977684	13143126
Cumulative Total (For year 2021)	6954678	35436679	42391357
Cumulative Total (for year 2020)	3726803	10469262	14196065
Cumulative Total (Tilldate)	14034408	56218192	70252600

	Genome Sequencing COVID -19 Variants identified till date.										
SI.		March 20	21- Dec-2021	Jan-2022	?- Dec-2022	Jan	-Mar-2023	Grand Total			
No.	VoC/VoI	VOC reported			% contributio n	VOC reported	% contribution	VOC reported	% contribution		
1	Alpha	156	3.50%	-	-	-		156	0.79%		
2	Beta	8	0.20%	-	-	-		8	0.04%		
3	Delta & its Sublineages	4027	90.70%	599	4.02%			4626	23.56%		
4	Others (ETA/kappa/ pango)	184	4.10%	961	6.45%	104	28.30%	1249	6.34%		
5	Omicron of Which	66	1.50%	13319	89.50%	263	71.66%	13648	69.32%		
5a	BA 1.1.529	62	93.90.%	1809	13.58%	2	0.76%	1873	13.77%		
5b	BA1	4	6.10%	132	0.99%			136	1.00%		
5c	BA2	-		9904	74.53%	16	6.08%	9920	72.68%		
5d	BA3	-	-	19	0.14%			19	0.13%		
5e	BA4	-	-	102	0.76%	0		102	0.75%		
5F	BA5	-	-	1132	8.49%			1132	8.32%		
	(i) XBB			221	1.65%	245	93.15%	466	3.41%		
	Total	4441		14879		367		19687			

^{*}Data received from SSU.









Programmatic Updates

Mental Health Counselling Data (held on 27.03.2023)

No of patients counselled	Cumulative No of patients counselled
0	2808034

1	Karnataka has operationalised State Control Room & District Control Room for real time monitoring, address COWIN portal issues, AEFI queries and media scanning.								
02	"Corona Watch" Mobile AP-P- can be downloaded from https://covid19.karnataka.gov.inln this app you can see								
	the spots visited by Positive Patients up to 14 days Prior to testing Positive. Also, it shows the nearest First								
	Respondent Hospitals and Helpline numbers.								
03	During the COVID-19 lockdown period, for assisting public on fever, cold, cough & respiratory Problems								
	a unique helpline Number 14410 called "Apthamitra" has been started by Government of Karnataka. 210 lines								
	have been reserved for receiving calls of COVID-19.								
04	To know the Result of the Covid test using SRF ID, please followthe link-								
	https://www.covidwar.karnataka.gov.in/service1								

Appeal to Public: Any individual who has been in personal contact with COVID-19 infected person must remain in Home Isolation irrespective of having any symptoms or not. Also, should self-notify if symptomatic to nearest Government Hospital or free call "Aptamitra" Helpline 14410. Follow COVID appropriate behavior such as maintain personal hygiene, wear mask covering both nose and mouth, use tissue paper/handkerchief while coughing or sneezing, frequently wash hands with soap and water or use hand sanitizer, maintain social distance and avoid attending mass social gatherings etc.,

Help us to Help you←-------->Stay Home, Be Safe
Let us fight COVID-19 together

All the Guidelines and Advisories are available at State Health and Family Welfare Department Website:

https://karunadu.karnataka.gov.in/hfw/kannada/Pages/covid-19.aspx

Govt. of Karnataka Official COVID-19 Information Website:

http://covid19.karnataka.gov.in

Date: 28-03-2023

COVID-19 Vaccination Program Information:

	District wise COVID-19 vaccination coverage Cumulative till 28.03.2023, 3:30 PM (Source: District wise coverage in CoWIN Portal)																				
	District	Achievem	ent Health C	are Worker	400	ent Front L	O VAN O	Achievement of 12-14 Achievement of 15-17			100000	ent of 18-44		of 45+ years	Achievement	Achievement		Total Ac	hievement		
	District			Precaution			Precaution		ears		ars		ars			of 18+ years	of 60+ years		75-57-17		Total Doses
il.No.	DOMO	1st Dose	2nd Dose	Dose	1st Dose	2nd Dose	Dose	1st Dose	2nd Dose	1st Dose	2nd Dose	1st Dose	2nd Dose	1st Dose	2nd Dose	Dose	Dose	1st Dose	2nd Dose	Precaution Dose	Administered
1	BBMP	210432	207280	99806	382052	373682	146764	297517	254681	361873	356128	5759074	5674010	2678550	2645477	847445	402716	9689498	9511258	1496731	20697487
3	Belagavi	44528	44845	38293	69155	69213	56500	188091	177662	232788	134858	2093251	2142165 1409772	1438683	1477869	408712 509287	292400	4066496	4139478 2786435	795905	9001879
4	Mysore Bellary	40382	40875 22599	27151	36042 21523	36593 21524	21804 14633	109409	108266	135339	151503	1389159	1325520	1035511 749176	1056071 770578	404866	216949 142773	2745842 2381546	2411722	775191 582471	5375739
5	Tumkur	22971	23071	19934	20666	21978	14541	90168	81739	100682	97151	1077507	1079289	914909	928243	185985	113582	2226903	2231471	334042	4792416
6	5000000000	23725	24007	14425	25978	26079	17282	120383	105082	151095	129137	1159555	1183568	658624	685824	154612	77833	2139360	2153697	264152	4557209
7	Kalaburgi	16706	16991	12781	27566	27575	23902	100525	98473	118089	106921	1036558	1015798	640368	645098	253924	124411	1939812	1910856	415018	4265686
. 34 eo	Vijayapura	0(58/8)38	230,200	CONSTRUCTION OF THE PARTY OF TH	50278000077	77055072	ASSESSMENT.	51583817900	67971	A.A. C. ORAN	100X306-1X1	Samo Academia	71 72/6 30 0788 58	3678/3/3/3	55/8/8/00/01/1	TOTAL CONTROL OF	11270-5005.0	WASTERNAM .	115888888055580	ACCIONAL I	100000000
9	Dakshina Kannada	50266	48863 22259	30221 19827	14149	14562 18856	12270 20101	71765 74375	64792	96011	95114 79647	946338	955110 908848	707647 567542	712649 583076	115692 186570	89950 94079	1886176 1669370	1894269 1677478	248133	4028578 3667425
	Dharwad	22160	17788	0.00000000	18317	18898	F1.000	000000000000000000000000000000000000000	49004	84028	CONTRACTOR A	902948	741692	610340	623356	239684	186420	1492518	1509020	320577	3456001
10	Hassan	17500	0.000.000	14432	18297		13927	51464		60606	58282	734311		(X, 4) (X, 10) (X, 10)			10000000	ANADADAAA		454463	
11	Bagalkot	18111	18325	14015	26216	26195	14267	81931	71988	93039	88739	841115	838744	538130	544685	148263	91863	1598542	1588676	268408	3455626
17	Mandya	15343	15590	14152	14442	15038	13655	54427	51484	60344	59909	691623	715261	633306	653055	254385	187866	1469485	1510337	470058	3449880
13	Raichur	14963	15297	13450	11493	11952	12244	86775	82066	82595	81068	874105	882356	465394	475558	206949	78311	1535325	1548297	310954	3394576
14	Bangalore Urban	35048	34254	21038	28908	30727	29192	56462	50752	62395	61672	950373	931878	388679	378100	231042	66281	1521865	1487383	347553	3356801
15	Chitradurga	13633	14283	14926	30005	29676	33502	60740	54835	75408	73273	701029	706883	541264	549511	166037	134435	1422079	1428461	348900	3199440
16	Shimoga	23172	22800	14411	18198	18050	9741	58274	49861	72266	70070	736037	731617	555689	562897	166947	81250	1463636	1455295	272349	3191280
17	Bidar	13603	13864	11780	22583	22960	16999	73134	67095	87232	85291	739640	764312	487462	510320	117480	79173	1423654	1463842	225432	3112928
18	Davanagere	15959	15944	11748	15943	16331	8424	54102	53396	79832	79130	697429	705373	519648	532566	198551	103088	1382913	1402740	321811	3107464
19	Kolar	14830	15157	13878	17451	18127	19243	55059	51971	76044	72652	721707	750053	452199	470947	204214	130735	1337290	1378907	368070	3084267
20	Haveri	9738	9896	8819	9053	9505	8477	59515	59135	76739	73329	727793	730010	460341	471159	128549	77299	1343179	1353034	223144	2919357
21	Koppal	10231	10364	11131	12269	12634	12547	67181	66480	84049	82476	626507	621332	355389	366640	213341	90153	1155626	1159926	327172	2642724
22	Uttar Kannada	15452	15548	13495	11067	11394	9333	44645	44058	57304	56262	575223	578275	472861	482341	131428	95681	1176552	1187878	249937	2614367
23	Udupi	24295	24330	19030	7315	7576	6916	35901	35876	49362	48965	510660	506901	463478	463261	146958	149997	1091011	1086909	322901	2500821
24	Chikkaballapur	9716	9921	9147	10770	11066	8874	44788	43144	59063	58221	546842	546750	417652	425497	200090	95205	1088831	1094599	313316	2496746
25	Yadgir	6255	6430	6433	17768	17816	12801	63198	52338	63322	58143	529629	547831	290156	306072	184143	59924	970328	988630	263301	2222259
26	Bangalore Rural	11354	11622	10572	17601	18590	16418	39917	37791	41387	40119	513249	553636	297419	298342	165772	54409	920927	960100	247171	2128198
27	Ramanagara	9262	9593	9106	12908	13422	13476	34080	31281	40087	38895	450501	463213	357906	365748	140828	121132	904744	922152	284542	2111438
28	Chikamagalur	10132	10319	8757	7874	8249	4976	33889	33572	42414	42261	423084	435203	379090	383993	131137	76231	896483	913597	221101	2031181
29	Gadag	10371	10528	9201	8980	9233	7034	41930	38755	59185	57720	487443	480970	313461	317798	89456	62202	921370	915004	167893	2004267
30	Chamarajanagar	7992	8112	7255	7017	7222	6481	30428	28833	32327	31756	427974	419891	351596	357697	114833	93019	857334	853511	221588	1932433
31	Kodagu	6344	6367	5806	4803	4899	4383	18509	18332	24323	23414	221086	229992	180335	183046	67198	41931	455400	466050	119318	1040768
	Total	766654	767122	545219	946409	949622	610707	2325180	2150711	2816404	2719830	29396643	29576253	18922805	19227474	6714378	3711298	55174095	55391012	11581602	122146709













	Districtwise Abstract of COVID-19										
i. O	District Name	Today's Positives	Total Positives	Today's Discharges	Total Discharges	Total Active Cases	Today's Reported Covid Deaths	Total Covid Deaths	Death due to Non- Covid reasons		
	Bagalakote	0	41216	1	40842	5	0	369	0		
	Ballari	8	117501	7	115677	34	0	1788	2		
,	Belagavi	1	101841	1	100826	7	0	1006	2		
	Bengaluru Rural	1	80433	1	79501	19	0	913	0		
)	Bengaluru urban	27	1879728	90	1862356	376	1	16995	1		
)	Bidar	0	30079	2	29649	6	0	420	4		
,	Chamarajanagara	5	44386	0	43842	5	0	528	11		
}	Chikkaballapura	0	56214	0	55743	8	0	462	1		
)	Chikkamagaluru	0	58117	0	57682	28	0	407	0		
)	Chitradurga	2	46647	0	46399	6	0	242	0		
1	Dakshina	2	137228	2	135359	7	0	1852	10		

SI. No	District Name	Name Today's Total Today's Positives Discharges		Total Discharges	Total Active Cases	Today's Reported Covid Deaths	Total Covid Deaths	Death due to Non- Covid reasons	
1	Bagalakote	0	41216	1	40842	5	0	369	0
2	Ballari	8	117501	7	115677	34	0	1788	2
3	Belagavi	1	101841	1	100826	7	0	1006	2
4	Bengaluru Rural	1	80433	1	79501	19	0	913	0
5	Bengaluru urban	27	1879728	90	1862356	376	1	16995	1
6	Bidar	0	30079	2	29649	6	0	420	4
7	Chamarajanagara	5	44386	0	43842	5	0	528	11
8	Chikkaballapura	0	56214	0	55743	8	0	462	1
9	Chikkamagaluru	0	58117	0	57682	28	0	407	0
10	Chitradurga	2	46647	0	46399	6	0	242	0
11	Dakshina Kannada	2	137228	2	135359	7	0	1852	10
12	Davanagere	anagere 3		5	57574	8	0	628	0
13	Dharwada	3	86427	0	85000	10	0	1410	7
14	Gadag	0	30702	1	30363	0	0	339	0
15	Hassana	5	145891	1	144560	20	0	1309	2
16	Haveri	1	27251	1	26573	3	0	675	0
17	Kalaburagi	8	77749	0	76831	26	0	892	0
18	Kodagu	0	50912	0	50551	6	0	354	1
19	Kolara	2	64304	3	63633	4	0	667	0
20	Koppala	0	41595	0	41049	1	0	545	0
21	Mandya	0	102479	0	101765	2	0	712	0
22	Mysuru	16	234163	4	231542	46	0	2575	0
23	Raichuru	0	46347	0	45973	5	0	369	0
24	Ramanagara	2	31337	0	30986	2	0	349	0
25	Shivamogga	41	85077	20	83775	155	0	1146	1
26	Tumakuru	0	160881	0	159658	0	0	1223	0
27	Udupi	0	96467	0	95914	3	0	550	0
28	Uttara Kannada	5	72107	0	71279	9	0	819	0
29	Vijayapura	3	41247	1	40720	5	0	522	0
30	Yadagiri	0	30028	0	29817	0	0	211	0
31	Others*	0	36	0	33	0	0	3	0
	Total	135	4076600	140	4035472	806	1	40280	42









Annexure – I

	Today's Discharges										
Sl.No	District Name	Total	Patient Number*								
1	Bagalakote	1	4132455								
2	Ballari	7	4132237 4132270 4132272 4132278 4132259 4132260 4132266								
3	Belagavi	1	4132157								
4	Bengaluru Rural	1	4132310								
5	Bengaluru Urban	90	4131935 4131938 4131961 4132016 4132019 4132023 4132032 4132033 4132038 4132039 4132041 4132042 4132052 4132062 4131967 4131968 4131969 4131898 4131899 4131907 4131929 4132070 4132078 4132087 4132088 4132095 4132101 4132104 4132108 4132110 4132121 4132123 4132124 4132130 4132132 4132133 4132134 4132138 4132154 4132156 4132158 4132159 4130967 4132027 4132050 4132165 4132166 4132167 4132168 4132170 4132064 4132047 4132100 4132105 4132112 4132116 4132155 4132161 4132173 4132189 4132191 4132197 4132273 4132312 4132387 4132181 4132199 4132201 4132249 4132288 4132292 4132301 4132306 4132309 4132322 4132348 4132357 4132364 4132366 4132367 4131958 4131993 4132040 4132044 4132056 4132171 4132256 4131091 4132225 4132488								
6	Bidar	2	4132193 4132210								
7	Chamarajanagara	0	0								
8	Chikkaballapura	0	0								
9	Chikkamagaluru	0	0								
10	Chitradurga	0	0								
11	DakshinaKannada	2	4132378 4132384								
12	Davanagere	5	4132194 4132319 4132195 4132255 4132275								
13	Dharwada	0	0								
14	Gadag	1	4132350								
15	Hassana	1	4132244								
16	Haveri	1	4132698								
17	Kalaburagi	0	0								
18	Kodagu	0	0								
19	Kolara	3	4132441 4132443 4132539								
20	Koppala	0	0								
21	Mandya	0	0								
22	Mysuru	4	4132283 4132289 4132293 4132287								
23	Raichuru	0	0								
24	Ramanagara	0	0								
25	Shivamogga	20	4132090 4132281 4132386 4132388 4132389 4132390 4132391 4132392 4132393 4132394 4132396 4132397 4132399 4132400 4132402 4132403 4132435 4132439 4132440 4132401								
26	Tumakuru	0	0								
27	Udupi	0	0								
28	Uttara Kannada	0	0								
29	Vijayapura	1	4132109								
30	Yadagiri	0	0								
	Total	140									

^{*} Patient numbers are State P Code









Annexure – 2

Today's Reported COVID-19 Deaths: 01											
SI. No	District	State P No.	Age in Yrs	Sex	Descrip tion	Symptoms	Co- Morbidities	DOA	DOD	Place of Death	
1	Bengaluru Urban	4131410	71	MALE	ILI	Fever, Cough	CKD	09-03-2023	19-03-2023	Private Hospital	





